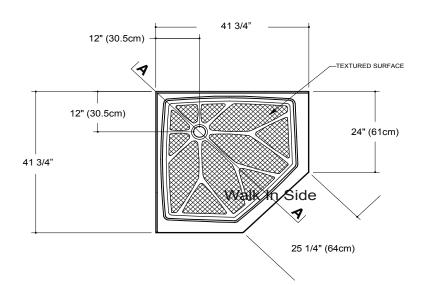
# **MPL**<sup>•</sup>Company

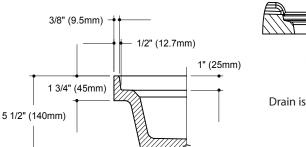
203 N. Edgerton Street | PO Box 220 | Fairland, Indiana 46126

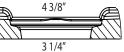
## 42" X 42" - Neo Angle Drain Shower Pan

### Specifications

- Model: Neo Angle Pan
- Pan Size: 42" x 42"
- Finish: Textured Non Slip
- Back Wall: (2) 42"
- Drain Location: Center Drain Measures: 12" from Back Walls
- Drain Openings: 3 1/4"
- Front Curb: Integral 5 1/2" High
- Integral Flange on Sides and Back
- Weight: 135 lbs.
- Material: Cultured Marble
- Our Product Comply with one or more of the following: IAPMO, ANZI, CSA & ASTM F462-79 Coefficient of Friction Test







Drain Detail

Please Note: Drain is not included with pan



#### **Standard Features**

- Solid One Piece Construction
- Abrasion Resistant Gel Coat Surface
- Seamless
- Pre-leveled Rest on Sub Floor
- Extremely Sanitary
- Water Proof and Leak Proof
- Bacteria Resistant
- Easy to Install
- Maintenance Free
- 10 Year Limited Warranty
- Made in the USA

### Additional Accessory Options

Shower Pan Protector

To review color options for this product please contact your Sales Representative or refer to our website at:

#### www.mplcompany.net/request-color

#### MADE IN THE USA 💻

Phone 317.835.9000 Fax 317.835.3050 www.mplcompany.net