



203 N. Edgerton Street | PO Box 220 | Fairland, Indiana 46126

Phone 317.835.9000 Fax 317.835.3050 www.mplcompany.net

## 54" X 34" Center Drain Shower Pan

## **Specifications**

• Model: Center Drain Pan

• Pan Size: 54" x 34"

• Finish: Textured - Non Slip

Side Wall: 34"Back Wall: 54"

• Drain Location: Center - Drain Measures:

16" from Backwall 27" from Side Walls

• Drain Openings: 3 1/4"

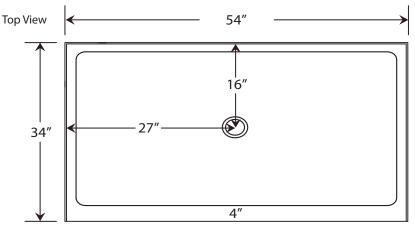
Front Curb: Integral 4 1/2" HighIntegral Flange on Sides and Back

• Weight: 112.00 lbs.

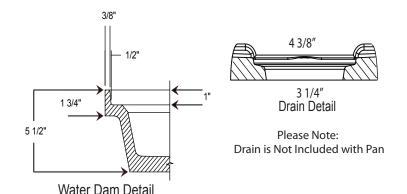
• Material: Cultured Marble


 Our Product Comply with one or more of the following: IAPMO, ANZI, CSA & ASTM F462-79

**Coefficient of Friction Test** 



Walk In Side of Pan





## **Standard Features**

- Solid One Piece Construction
- · Abrasion Resistant Gel Coat Surface
- Seamless
- Pre-leveled Rest on Sub Floor
- Extremely Sanitary
- Water Proof and Leak Proof
- · Bacteria Resistant
- · Easy to Install
- Maintenance Free
- 10 Year Limited Warranty
- · Made in the USA

## **Additional Accessory Options**

• Shower Pan Protector

To review color options for this product please contact your Sales Representative or refer to our website at:

www.mplcompany.net/request-color