





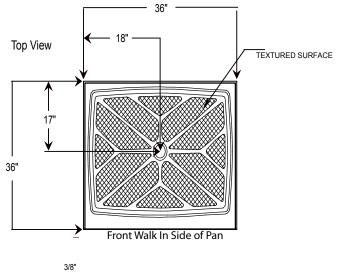
Phone 317-835-9000 www.mplcompany.net

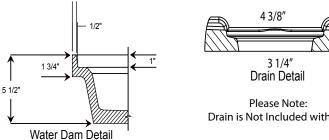
# 203 N. Egerton Street | PO Box 220 | Fairland, Indiana 46126

# 36" X 36" Center Drain Shower Pan


## **Specifications**

- Model: Center Drain Pan
- Pan Size: 36" x 36"
- Finish: Textured Non Slip
- Side Wall: 36"
- Back Wall: 36"
- Drain Location: Center Drain Measures: 17" from Backwall 18" from Side Walls
- Drain Openings: 3 1/4"
- Front Curb: Integral 4 1/2" High
- Integral Flange on Sides and Back
- Weight: 92 lbs.
- Material: Cultured Marble
- Our Product Comply with one or more of the following: IAPMO, ANZI, CSA & ASTM F462-79 Coefficient of Friction Test





Drain is Not Included with Pan



## **Standard Features**

- Solid One Piece Construction
- Abrasion Resistant Gel Coat Surface
- Seamless
- Pre-leveled Rest on Sub Floor
- Extremely Sanitary
- Water Proof and Leak Proof
- Bacteria Resistant
- Easy to Install
- Maintenance Free
- 10 Year Limited Warranty
- Made in the USA

## Additional Accessory Options

Shower Pan Protector

To review color options for this product please contact your Sales Representative or refer to our website at:

www.mplcompany.net/request-color