





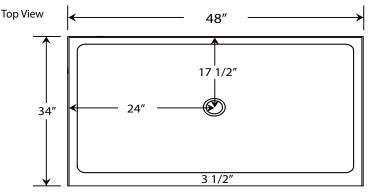
Phone 317-835-9000 www.mplcompany.net

48" X 34" Center Drain Shower Pan

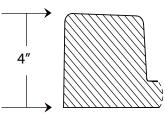
203 N. Egerton Street | PO Box 220 | Fairland, Indiana 46126

Specifications

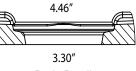
- Model: Center Drain Pan
- Pan Size: 48" x 34"
- Finish: Textured Non Slip
- Side Wall: 34" Back Wall: 48"
- Drain Location: Center Drain Measures: 17 1/2" from Backwall 24" from Side Walls
 - 24 Irom Side Wall
- Drain Openings: 3 1/4"
- Solid Front Curb: Integral 4" High
- Integral Flange on Sides and Back
- Weight: 124.66 lbs.
- Material: Cultured Marble
- Our Product Comply with one or more of the following: IAPMO, ANZI, CSA & ASTM F462-79 Coefficient of Friction Test



Walk In Side of Pan



Front Curb Detail



Drain Detail

Please Note: Drain is Not Included with Pan



Standard Features

- Solid One Piece Construction
- Abrasion Resistant Gel Coat Surface
- Seamless
- Pre-leveled Rest on Sub Floor
- Extremely Sanitary
- Water Proof and Leak Proof
- Bacteria Resistant
- Easy to Install
- Maintenance Free
- 10 Year Limited Warranty
- Made in the USA

Additional Accessory Options

Shower Pan Protector

To review color options for this product please contact your Sales Representative or refer to our website at:

www.mplcompany.net/request-color